Angle Displacement Sensor

Potentiometer

Code:	8820 EN
Delivery:	ex stock
Warranty:	24 months

burster

Model 8820



- Measuring range 350°
- Non-linearity 0.5%
- Duration 100 x 10⁶ movements

± 0.5%

87 07470718 8820-5350.

- Low torque
- **Continuous rotation possible**
- **Exceptionally inexpensive**
- Options: IP65, non-linearity 0.05%

Application

As an angle sensor that is both accurate and economical, this rotary potentiometer is suitable for all types of analog angle measurement up to 350°.

Typical fields of application include:

- Position feedback in servo-systems
- Pendulum weighing machines ►
- Cam and butterfly flap positions ►
- Jockey roller controllers ►
- Measuring the tension of threads and tape
- Trigonometric measurements at joints ►

Description

The heart of the potentiometric angular displacement sensors is an extremely precise, low-wear resistor track made of plastic. Due to its high resistance to abrasion, the sensors are particularly suitable for measurements for the purpose of quality assurance in ongoing production, where a long service life and large numbers of rotations are required.

The potentiometric angular displacement sensor uses a multi-finger slider system with precious metal contacts. This ensures good contact even when moving at high speed and in the presence of vibrations.

The high-precision resistor tracks are pressed in a lasercontrolled process and are therefore remarkably flat. This provides ideal conditions for a long service life.

The stainless steel shaft is supported by close-tolerance, low-friction, stainless steel ball bearings with double sealing discs.

- SM谷内 使感与控制 http://www.sensor-ic.com/ TEL:0755-83376549 FAX:0755-83376182 E-MAIL:szss20@163.com

Technical Data

Electrical	values
------------	--------

Maximum operating voltage:	50 V	
Resistance:	4.7 kΩ	
Tolerance of resistance:	± 20 %	
Recommended current in slider circuit (refer to drawing 1): \leq 0.1 μA		
Maximum current in slider circuit:	10 mA	
Power consumption at 40 °C (0 W at 125 °C	C): 3 W	
Insulation resistance:	$>$ 100 $M\Omega$ at 500 $$ V, 2 s $$	
Voltage strength:	500 V AC, 50 Hz, 2 s	

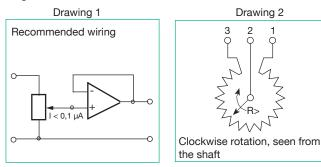
Environmental conditions

Range of temperature:	- 55 °C +100 °C
Temperature coefficient of resistance:	max200 \pm 200 ppm/K
Temperature coefficient of output voltage:	< 1.5 ppm/K

Mechanical values

Measurement r	ange:	350° ± 4°
Non-linearity:		< ± 0.5 % F.S.
Hysteresis:		\leq 15" angle measurement
Resolution:		0.01°
Area of rotating insi	,	° rotatable in clockwise direction, t range rotatable in any direction.
Torque:		≤ 0.2 Ncm
Adjustment spe	eed:	max. 600 RPM
Axial load of sh	naft:	max. 2.5 N
Radial load of shaft: max. 2.5		max. 2.5 N
Vibration:	5 Hz 2	2 kHz, max. 20 g / max. 0.75 mm
Shock resistan	ce:	50 g, 11 ms
Durability:	> 100 x 10 ⁶ mov	ements at slider current < 0.1 μ A
		in the range
Bearing:	precision bearing	g with double protection made of
		stainless steel
Material:	Housing flange: Shaft:	anodized aluminium, stainless steel AISI 316

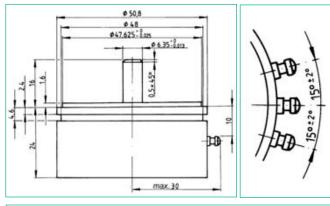
Electrical connection (see drawing):3 pins for soldering, gold-platedProtection class:according to EN 60529IP40Weight:90 g

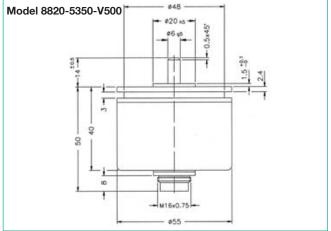


Note:

The technical data quoted are only evident if the sensors are used properly. Their outstanding properties are only available when the loading of the slider in the voltage divider is kept < 0.1 μ A. If the measuring chain draws higher currents, the use of an operational amplifier as a voltage follower (I < 0.1 μ A) is necessary (see drawing 1 above).

Dimensional drawing Model 8820-5350





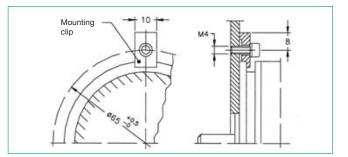
Order Information

Potentiometric angle displacement sensor, measurement range 350° Model 8820-5350

Potentiometric angle displacement sensor, measurement range 350°, IP65, with connector Model 8820-5350-V500

Accessories

1 set of mounting angles with screws (3 are part of delivery) Model 8820-Z001



for model 8820-5350

Connection cable to burster desktop devices,

 length 3 m, with 12 pin connector
 Model 99141-000F-0090030

 Connection cable to DIGIFORCE® 9310, length 3 m,

with 9 pin Mini D connector Model 99209-000F-0090030

Connection cable to panel devices (both ends open for soldering), length 3 m Model 9900-K009/99E

Supply units, amplifiers and control units like modular amplifier model 9243, digital indicator model 9180 or profibus module 9221 refer to section 9 of the catalog.

Options

Accuracy ± 0.05 % F.S.

Model 8820-5350-V501 Model 8820-5350-V500

Connector and protection class IP65 **Model 8820** (Mating connector model 9991 is part of delivery) Dimensional drawing, refer to above