

TGS 3870 - for the detection of both Methane and Carbon Monoxide

Features:

Applications:

detectors

- * Miniature size and low power consumption
- * High sensitivity and selectivity to both methane and carbon monoxide (CO)
- Low sensitivity to alcohol vapor
- Long life and low cost

TGS 3870 is Figaro's new metal oxide semiconductor gas sensor for the detection of both methane and carbon monoxide. Using a micro-bead gas sensing structure, both methane and carbon monoxide can be detected with a single sensor element by periodic application of two different heater voltages (high and low). Miniaturization of the gas sensing bead results in a heater power consumption of only 38mW (average).

TGS 3870 has low sensitivity to alcohol vapors (a typical interference gas in the residential environment) and has high durability, making the sensor ideal for consumer market gas alarms.



* Combination methane and carbon monoxide

The figure below represents typical sensitivity characteristics, all data having been gathered at standard test conditions (see reverse side of this sheet). The Y-axis is indicated as sensor resistance ratio (Rs/Ro) which is defined as follows:

Rs = Sensor resistance in displayed gases at various concentrations

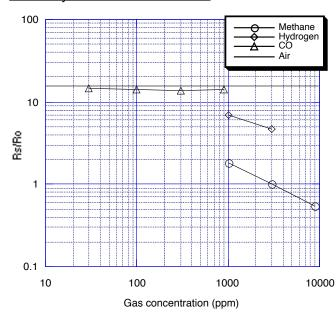
Ro = Sensor resistance in 3000ppm of methane

The figure below represents typical sensitivity characteristics, all data having been gathered at standard test conditions (see reverse side of this sheet). The Y-axis is indicated as sensor resistance ratio (Rs/Ro) which is defined as follows:

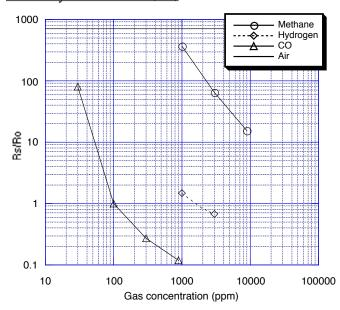
Rs = Sensor resistance in displayed gases at various concentrations

Ro = Sensor resistance in 100ppm of CO

Sensitivity Characteristics (methane):



Sensitivity Characteristics (CO):



IMPORTANT NOTE: OPERATING CONDITIONS IN WHICH FIGARO SENSORS ARE USED WILL VARY WITH EACH CUSTOMER'S SPECIFIC APPLICATIONS. FIGARO STRONGLY RECOMMENDS CONSULTING OUR TECHNICAL STAFF BEFORE DEPLOYING FIGARO SENSORS IN YOUR APPLICATION AND, IN PARTICULAR, WHEN CUSTOMER'S TARGET GASES ARE NOT LISTED HEREIN. FIGARO CANNOT ASSUME ANY RESPONSIBILITY FOR ANY USE OF ITS SENSORS IN A PRODUCT OR APPLICATION FOR WHICH SENSOR HAS NOT BEEN SPECIFICALLY TESTED BY FIGARO.

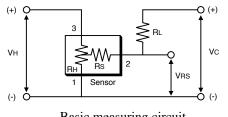
Basic Measuring Circuit:

The sensor requires two voltage inputs: heater voltage (VH) and circuit voltage (Vc). The sensor has three pins: Pin #3--heater (+), Pin #2--sensor electrode (+), and Pin #1--common (-). To maintain the sensing element at specific temperatures which are optimal for sensing two different gases, heater voltages of 0.9V and 0.2V are alternately applied between pins #1 and #3 during a 20 second heating cycle.

Circuit voltage (Vc) is applied between both ends of the sensor (Rs) and a load resistor (RL), which are connected in series, to allow measurement of voltage

Circuit voltage (Vc) should be applied only at the moment when the signal is taken from the sensor.

Please refer to the document "Technical Information for TGS3870" for details regarding the timing and application of Vc and VH.



Basic measuring circuit

Caution: Do not apply a constant circuit voltage (5.0V) or the sensor would not exhibit its specified characteristics.

Specifications:

-				
Model number			TGS 3870	
Sensing element type			Micro-bead	
Standard package			Plastic base and metal can	
Target gases			Methane and Carbon Monoxide	
Typical detection range			Methane - 500~12500 ppm Carbon monoxide - 50~1000ppm	
Standard circuit conditions	Heater Voltage	Vн	VHH = 0.9V±3%, 5 sec. VHL = 0.2V±3%, 15 sec.	
	Circuit voltage	V c	5.0±0.2V DC pulse (refer to Technical Information for TGS3870)	
	Load resistance	RL	Variable (>0.75kΩ)	
Electrical characteristics under standard test conditions	Heater resistance	Rн	$3\pm0.3\Omega$ at room temp.	
	Heater power consumption	Рн	120mW	Vнн = 0.9V DC
			11mW	VHL = 0.2V DC
			38mW	average
	Sensor resistance	Rs	0.35~3.5kΩ in 3000ppm methane	
			1.8~24kΩ in 150ppm CO	
	Sensitivity (Change ratio of Rs)	β	0.50~0.65	Rs CH4 3000ppm Rs CH4 1000ppm
			0.1~0.6	Rs CO 300ppm Rs CO 150ppm
Standard test conditions	Test gas conditions		Target gas in air at 20±2°C, 65±5%RH	
	Circuit conditions		VHH = $0.9V\pm2\%V$, 5 sec. VHL = $0.2V\pm2\%V$, 15 sec. VC = $5.0\pm0.02V$ DC pulse (refer to Technical Information for TGS3870)	
	Conditioning period before test		≥5 days	

The value of power dissipation (Ps) can be calculated by utilizing the following formula:

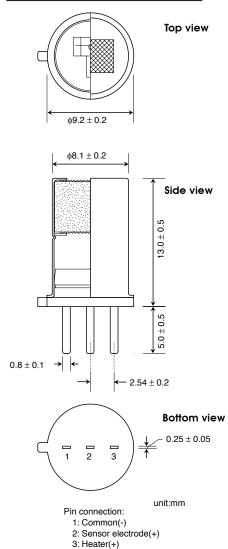
Sensor resistance (Rs) is calculated with a measured value of VRS by using the following formula:

$$Ps = \frac{(V_{RS})^2}{Rs}$$

$$Rs = \frac{(V_{RS} - 0.5V_{H})}{(V_{C} - V_{RS})} x RL$$

For information on warranty, please refer to Standard Terms and Conditions of Sale of Figaro USA Inc. All sensor characteristics shown in this brochure represent typical characteristics. Actual characteristics vary from sensor to sensor. The only characteristics warranted are those in the Specification table above.

Structure and Dimensions:



FIGARO USA, INC.

121 S. Wilke Rd. Suite 300 Arlington Heights, IL 60005 Phone: (847)-832-1701 (847)-832-1705

email: figarousa@figarosensor.com