



- Square male coupling
- ±5 to ±7,000 Nm (±4 to ±5,600 Lbf-ft)
- Stainless Steel
- Cable Gland or Connector Output
- Built In Amplifier per Request

DESCRIPTION

The CS1060 has been designed to measure reaction torque. Its sensing element is based on thin layer strain gauges in a Wheatstone bridge configuration providing excellent temperature stability. Optionally the torque sensor can receive an on-board amplifier for high level output. Intermediate ranges are available at no extra cost.

With many years of experience as a designer and manufacturer of sensors, Measurement Specialties often works with customers to design or customize sensors for specific uses and testing environments.

To meet your needs we also offer complete turnkey systems. The matched components (sensor, power, amplifier and digital display) are formatted, calibrated and ready for immediate use.

FEATURES

- Ranges from ±5 Nm to ±7000 Nm (±4 lbf-ft to ±5600 Lbf-ft)
- Suited for static applications
- Square male coupling
- High Level Output Model with Integrated Amplifier

APPLICATIONS

- Non-Rotating parts torque measurement
- Test and Measurement
- Robotics and effectors
- Laboratory and Research

STANDARD RANGES

F.S. Ranges in Nm	5 to 100	101 to 300	301 to 800	801 to 3K	3001 to 7K	
F.S. Ranges in Lbf-ft	40 to 80	81 to 240	241 to 640	641 to 2,4K	2401 to 5,6K	
Stiffness in Nm/rad	2x10 ² to 1x10 ⁴	1x10 ⁴ to 4x10 ⁴	4x10 ⁴ to 1.2x10 ⁵	1.2x10 ⁵ to 6x10 ⁵	6x10 ⁵ to 1.8x10 ⁶	
Stiffness in Lbf-ft/rad	1.4x10 ¹ to 6.9x10 ²	6.9x10 ² to 2.7x10 ³	2.7x10 ³ to 8.2x10 ³	8.2x10 ³ to 4.1x10 ⁴	4.1x10 ⁴ to 1.2x10 ⁵	



PERFORMANCE SPECIFICATIONS

Ambient Temperature: 20±1°C (unless otherwise specified)

PARAMETERS

Operating Temperature Range (OTR)	-20 to 80°C (-4 to 176°F)				
Compensated Temperature Range (CTR)	0 to 60°C (32 to 140°F)				
Zero Shift in CTR	<0.5% F.S./50°C (100°F)				
Sensitivity Shift in CTR	<2.10 ⁻⁴ / °C of reading [<1.10 ⁻⁴ / °F of reading]				
Range (F.S.)	±5 Nm to ±7 kNm [±4 lbf-ft to ±5.6 klbf-ft]				
Over-Range					
Without Damage	1.5 x F.S.				
Accuracy					
Combined Non-Linearity & Hysteresis	±0.25%F.S.				

Electrical Characteristics

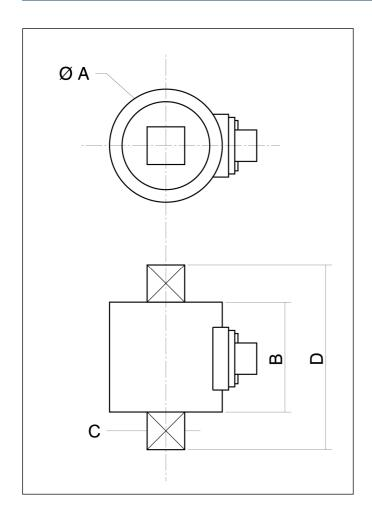
Model	CS1060	CS1060-A1	CS1060-A2
Supply Outage	10Vdc	10 – 30Vdc	±15Vdc (±12 to ±18Vdc)
F.S. Output	2mV/V	0.5 to 4.5Vdc	±5V
Zero Offset	<±5% F.S.	2.5V ±5% F.S.	0V ±5% F.S.
Input Impedance/Consumption	350 to 700Ω	<50mA	<30mA
Output Impedance	350 to 700Ω	<10Ω	<10Ω
Insulation under 50Vdc	≥100MΩ	≥100MΩ	≥100MΩ

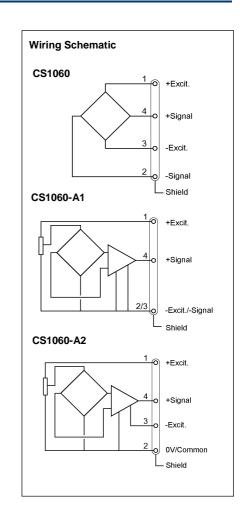
Notes

- 1. Electrical Termination: Connector output including mate
- Material: Body in stainless steel and housing in aluminum alloy
 Connection: Square male couplings standard depending on F.S.; other connection types on request (smooth shaft, cotter pin, etc)



DIMENSIONS & WIRING SCHEMATIC (IN METRIC AND IMPERIAL)





Mechanical Dimensions in mm [inch]

F.S. in N.m [Lbf-ft]	5 to 100 [4 to 80]		101 to 300 [81 to 240]		301 to 800 [241 to 640]		801 to 3000 [641 to 2400]		3001 to 7000 [2401 to 5600]	
Α	35	[1.38]	40	[1.57]	50	[1.97]	65	[2.56]	85	[3.35]
В	35	[1.38]	40	[1.57]	45	[1.77]	55	[2.17]	60	[2.36]
С	12.7	[1/2"]	19	[3/4"]	25.4	[1"]	38.1	[1"1/2]	50.8	[2"]
D	59	[2.32]	80	[3.15]	95	[3.74]	135	[5.31]	160	[6.30]




OPTIONS

A1 : Unipolar Tension

A2 : Bipolar Tension (ex.±15Vdc)

ET1: CTR -20 to 100 ℃ [-4 to 212 ℉] OTR=CTR **PE**: Cable Gland Termination with 2 m [6.6 ft] cable

ORDERING INFO



The information in this sheet has been carefully reviewed and is believed to be accurate; however, no responsibility is assumed for inaccuracies. Furthermore, this information does not convey to the purchaser of such devices any license under the patent rights to the manufacturer. Measurement Specialties, Inc. reserves the right to make changes without further notice to any product herein. Measurement Specialties, Inc. assume any liability arising out of the application or use of any product or circuit and specifically disclaims any and all liability, including without limitation consequential or incidental damages. Typical parameters can and do vary in different applications. All operating parameters must be validated for each customer application by customer's technical experts. Measurement Specialties, Inc. does not convey any license under its patent rights nor the rights of others.