

measure. analyze. innovate.

PiezoStar® Pressure Sensor

Type 6125C...

Ground isolated, pluggable for Pressures up to 300 bar

Ground-isolated high-temperature pressure sensor with integral connecting cable for measuring cylinder pressures in combustion engines.

- Ground-isolated
- · Without additional cooling
- · Low thermal shock error, very low load-change drift
- High sensitivity using new PiezoStar crystal
- Available with oil-proof cable Type 1983AC1

Description

The use of new PiezoStar crystals in the piezoelectric pressure sensor Type 6125C... made it possible to boost sensitivity to 37 pC/bar and the pressure range to 300 bar. This doubling of sensitivity compared with the previous generation product and isolation of the sensing element prevent of noise currents and allow interference-free measurements, when potential differences exist between engine and measuring system.

This new design also reduces the change in sensitivity with temperature. The new sensor is characterized by minimal thermal shock and outstanding linearity. Despite all these improvements its mounting dimensions remain fully compatible with superseded Types 6123..., 6125A... and 6125B....

This PiezoStar sensor is available with high-temperature connecting cable Type 1967A1 in insulated metal sheathing, or oil-proof Viton® cable Type 1983A.

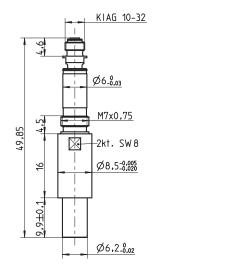
Pressure sensor Type 6125C... is also available with PiezoSmart®. This is an active system for automatic identification of individual pressure sensors and provides automatic parameter setting of measuring chains (see description of PiezoSmart system, Doc. No. 100-421e, for more information).

Applications

The uncooled sensor Type 6125C... is suitable for accurate measurement in gasoline and diesel engines. Its ground-isolated design makes it ideal for test stands with ground loop problems. The shoulder sealing of this sensor allows it to be mounted with its front flush in the cylinder head. A wide variety of accessories allow alternative configurations; for example use of a sleeve permits mounting the sensor through a watercooling channel.

Type 6125C...U20 Version

For applications mainly in the knocking range or at very high pressure rises, use of Type 6125C...U20 with reinforced diaphragm (heavy duty version) is recommended.



Technical Data

Measuring range	bar	0 300
Calibrated partial ranges	bar	0 100
Canorated partial ranges	Dai	0 200, 0 300
Overload	bar	300
Sensitivity at RT	pC/bar	≈–36
Natural frequency	kHz	>70
Linearity, all ranges (at 23 °C)	%FSO	≤±0,4
Acceleration sensitivity	70.00	
axial	bar/g	<0,003
radial	bar/g	<0,0005
Operating temperature range	°C	-20 350
Temperature, min./max.	°C	-50/400
Sensitivity change		
250 °C ±100 °C	%	<±1
RT 350 °C	%	<±2
Thermal shock error		
at 1 500 1/min, $p_{mi} = 9$ bar		
Δp (short-term drift)	bar	≤±0,3
Δp_{mi}	%	<±1,5
Δp_{max}	%	<±1
Insulation resistance at 30 °C	Ω	≥10 ¹³
Ground isolation 30 °C	Ω	≥108
Torque wrench setting	N⋅m	10
Weight without cable	g	30
Connector, ceramic insulator	_	KIAG 10-32

Page 1/4

This information corresponds to the current state of knowledge. Kistler reserves the right to make technical changes. Liability for consequential damage resulting from the use of Kistler products is excluded.

©2008 ... 2011, Kistler Group, Eulachstrasse 22, 8408 Winterthur, Switzerland Tel. +41 52 224 11 11, Fax +41 52 224 14 14, info@kistler.com, www.kistler.com Kistler is a registered trademark of Kistler Holding AG.

525520 103. COIII P

measure, analyze, innovate,

Technical Data

Type 6125C...U20 (other specifications as for Type 6125C...)

pC/bar	33
bar	0 300
bar	0 100, 0 200,
	0 300
bar	350
%	<±1,2
bar	≤±0,5
%	≤±2
%	≤±1,5
	bar bar bar bar

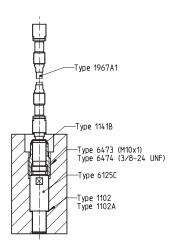


Fig. 1: Direct mounting of sensor Type 6125C1... with mounting nut

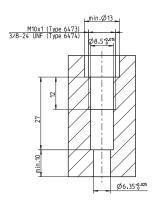


Fig. 1a: Bore for direct mounting

Mounting

Direct:

The pressure sensors Type 6125C... can be mounted flush with the wall of the combustion chamber or recessed in an M10x1 or 3/8"x24 UNF bore. Figure 1 shows flush mounting, which is to be preferred to avoid pipe oscillation. The bore must be formed accurately to specification (Figure 2). The step drill Type 1337 and screw tap Type 1353 allow you to meet the required tolerances.

Sleeve:

Where space allows or if the cylinder head water jacket is breached, it is advisable to use a mounting sleeve, custom versions of which are manufactured. Figure 3 shows the pressure sensor Type 6125C... in a mounting sleeve with M10 thread. Another advantage of this approach is that the actual sensor bore can be formed very accurately in the sleeve. Kistler will prepare drawings for your particular situation on request.

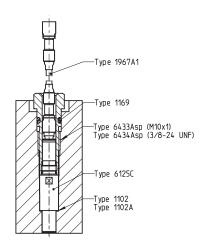


Fig. 2: Mounting sensor Type 6125C... with mounting sleeve

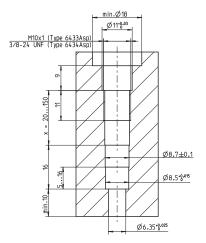


Fig. 2a: Bore for mounting with mounting sleeve

Page 2/4

This information corresponds to the current state of knowledge. Kistler reserves the right to make technical changes. Liability for consequential damage resulting from the use of Kistler products is excluded.

©2008 ... 2011, Kistler Group, Eulachstrasse 22, 8408 Winterthur, Switzerland Tel. +41 52 224 11 11, Fax +41 52 224 14 14, info@kistler.com, www.kistler.com Kistler is a registered trademark of Kistler Holding AG.

measure. analyze. innovate.

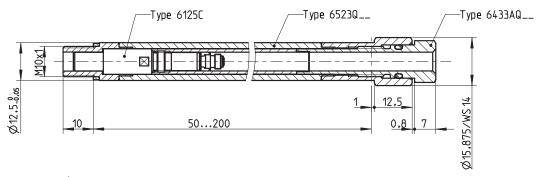


Fig. 3: Mounting example

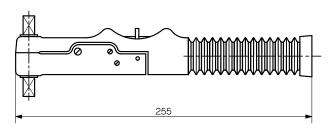


Fig. 4: 5 ... 40 N⋅m torque wrench, Type 1371B

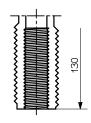


Fig. 5: M10×1 screw tap, Type 1353

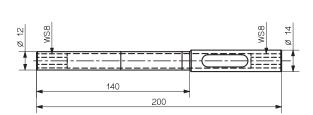


Fig. 6: Tubular socket wrench SW8 Type 1373

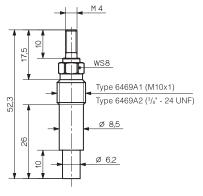


Fig. 7: Dummy sensor Type 6469A1 (M10x1) Dummy sensor Type 6469A2 ($^3/_8$ " – 24 UNF)

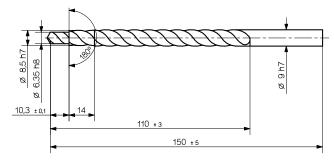


Fig. 8: Step drill Typ 1337A

6125C_000-695e-10.11

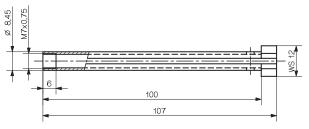


Fig. 9: Extraction tool Typ 1317

Page 3/4



measure. analyze. innovate.

Included Accessories	Type/Art. No.	Ordering Key		
 Sensor Type 6125C with mounting nut 	6125C	Type 6125C		
and cable as specified in ordering key			1	·
 Adapter, KIAG 10-32 neg. – BNC pos. 	1721	Without mounting nut	0	
• Cu seal	1102	With mounting nut M10x1	1	
• Ni seal	1102A	With mounting nut 3/8"x24 UNF	2	
Optional Accessories	Type/Art. No.	Cable Arrangement		
• Torque wrench 5 40 N·m	1371B	Without cable 0		
 Tubular socket wrench SW8 	1373	With cable Type 1967A1, L = 1 m	1	
Step drill	1337A	With Viton® cable Type 1983AC1, L = 1 m	2	
• Screw tap M10x1	1353		<u> </u>	
 Extraction tool for sensor 	1317	Without PiezoSmart	_	
 Extraction tool fo sensor dummy 	1319	With PiezoSmart	S	
Type 6469A1 and Type 6469A2			<u>. </u>	
 Mounting sleeve, M10x1 incl. O-ring 	6433A	Version		
• Mounting sleeve, 3/8"x24 UNF incl. O-ring	6434A	Standard	_	
 O-ring for mounting sleeve 	1169	Reinforced diaphragm	U20	
 Mounting sleeve M10x1 	6473			
 Mounting nut 3/8"x24 UNF 	6474			
 Clamping ring for mounting nut 	1141B	Detailed information about PiezoSmart sensor identification		
• Cu seal	1102	may be found in the PiezoSmart brochure doc. no. 100-421e.		
Ni seal	1102A			
 Mounting sleeve M10x1 	6523A			
Flame guard	6539A3	Ordering Example Typ		Туре
 Spare cable, KIAG 10-32, L = 1 m 	1967A1	Version with cable Type 1967A1 and PiezoSmart 6125C01		6125C01S
 Spare cable, Viton KIAG 10-32, L = 1 m 	1983AC1	Version with M10x1 mounting nut and 6125C12		6125C12
Adapter M10x1	6952A1	Viton cable Type 1983AC1		
for pressure generator Type 6906A				
Adapter 3/8"x24 UNF	6952A2			
for pressure generator Type 6906A				
Dummy sensor M10x1	6469A1			

6469A2

6583Q04

6583

6584

Viton® is a registered Trademark of DuPont Performance Elastomers

Page 4/4

• Dummy sensor 3/8" - 24 UNF

retracted

• Engine adapter M14x1,25/M10x1

• Engine adapter M14x1,25/M10x1

• Engine adapter M14x1,25/3/8"x24 UNF