

measure. analyze. innovate.

Mold Cavity Pressure Sensor

HighSens with Front ø2,5 mm

Quartz sensor for low pressure processes for injection molding of plastics with cavity pressures up to 200 bar.

- Ideally suited for industrial applications
- Sensor front can be machined to adapt to the cavity wall (except for coated versions of the sensor)

Description

The HighSens quartz sensor for mold cavity pressure Type 6178A... has a front diameter of 2,5 mm.

The small cross sectional area of the integrated single wire cable allows flexibility of installation. Shielding in the single wire technology is provided by the mold. It is therefore essential for the cable and connector to be integrated in the mold.

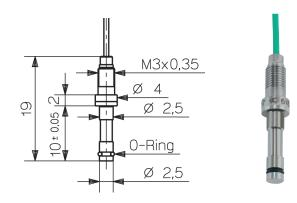
The pressure acts over the entire front of the sensor and is transmitted to the quartz measuring element, which produces a proportional electric charge (pC = Picocoloumb). This is converted into a 0 ... 10 V output from a standard charge amplifier.

For multi cavity applications the sensor Type 6178A is used without the single-wire connector Typ 1839. The Multi Cavity Set Type 6829A... and the Multi Sensor System Type 6831A... are described in the appropriate data sheets.

All parts of the sensor are corrosion resistant. The connector is self locking and splash proof.

Application

This diaphragm free sensor measures mold cavity pressures up to 200 bar during injection molding. It is particularly suitable for optimizing, monitoring and controlling the injection molding process of thermoplastics, elastomers, thermosets and SMC.



Technical Data

Range	bar	0 200	
Overload	bar	300	
Sensitivity	pC/bar	-12	
Linearity, all ranges	% FSO	≤±1	
Operating temperature range			
Mold (sensor, cable)	°C	0 200	
Melt (at the front of the sensor)	°C	<450	
Connector	°C	*0 200	
Insulation resistance			
at 20 °C	TΩ	ΤΩ >100	
at 300 °C	ΤΩ	>0,01	

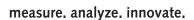
* During machine down time the mold temperature may rise up to 240 °C, without causing any damage to the sensor. Note that measuring errors may temporarily result

This information corresponds to the current state of knowledge. Kistler reserves the right to make technical changes. Liability for consequential damage resulting from the use of Kistler products is excluded.

©2007, Kistler Instrumente AG, PO Box, Eulachstr. 22, CH-8408 Winterthur Tel +41 52 224 11 11, Fax +41 52 224 14 14, info@kistler.com, www.kistler.com

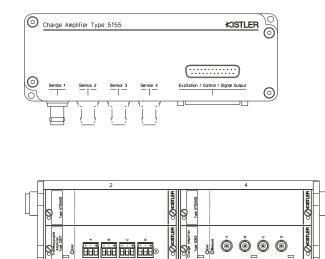
Туре 6178А...

Patent No. US 6,212,963



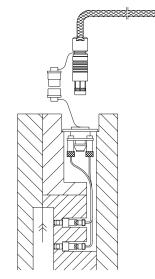
Cable and Amplifier for Measuring Chain with Sensor Type 6178A...

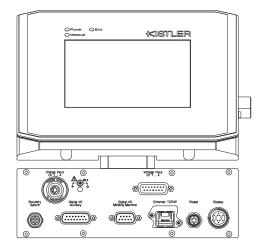
d C



Cable Type 1667B (BNC Connector)	Cable Type 1672B (TNC Connector)
Type 5039Axx2	Туре 5039Ахх1
Type 5049Axx2	Type 5049Axx1
Type 5155Axx2x/Axx4x/Axx8x	Type 5155Axx1x/Axx3x/Axx7x
Type 5063A1 in Type 2859A/2865A	

Fig. 1: Sensor Type 6178A... with Charge Amplifier Type 5155A... or Signal Conditioner Type 2859/2865A...





4-Channel Cable Type 1995A to Connector Type 1708A	8-Channel Cable Type 1997A on Connector Type 1710A	
Туре 2869А0хх	Туре 2869А2хх	
Type 2869A1xx		

Fig. 2: Sensor Type 6178A... with Monitoring System CoMo® Injection Type 2869A...

This information corresponds to the current state of knowledge. Kistler reserves the right to make technical changes. Liability for consequential damage resulting from the use of Kistler products is excluded.

©2007, Kistler Instrumente AG, PO Box, Eulachstr. 22, CH-8408 Winterthur Tel +41 52 224 11 11, Fax +41 52 224 14 14, info@kistler.com, www.kistler.com

Page 2/4



measure. analyze. innovate.

Installation Examples

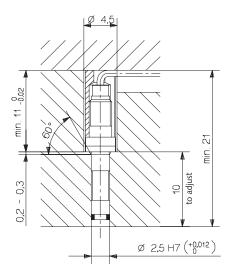


Fig. 3: Installation with spacer sleeve Type 6464

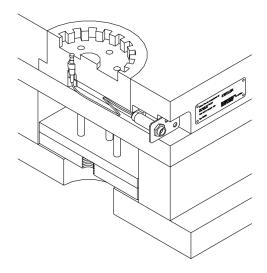


Fig. 4: Sensor, cable, mounting plate and identification plate

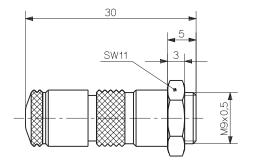


Fig. 5: Connector Type 1839

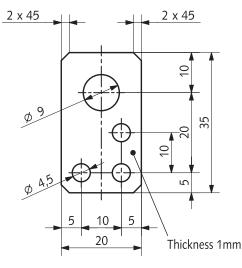


Fig. 6: Mounting plate

This information corresponds to the current state of knowledge. Kistler reserves the right to make technical changes. Liability for consequential damage resulting from the use of Kistler products is excluded.

©2007, Kistler Instrumente AG, PO Box, Eulachstr. 22, CH-8408 Winterthur Tel +4152 224 11 11, Fax +4152 224 14 14, info@kistler.com, www.kistler.com



measure. analyze. innovate.

Type/Art. No.

6464A1

1839 3.050.243

Туре

6558

6458

1356

1708A...

1358A

3.520.328

3.520.842 1100A55

Installation

The sensor is preferably mounted in the mounting bore with the spacer sleeve (Type 6464A1). The front face of the sensor forms part of the cavity wall. The sensor must therefore be installed in such a way that its front face is exactly flush with the wall.

The sensor of Type 6178AE front face can be machined up to 0,5 mm.

The single-wire cable must be installed completely in the mold. The connector supplied must be installed with the single-wire cable cut to length. The insulation of the cable must not be stripped prior to insertion into the connector. This connector is fitted in the mounting plate and this secured in a recess in the mold. The identification plate should be located nearby, indicating the Type of sensor and its sensitivity.

Ordering Key

		Туре 6178А 🗌
		^
Standard sensor with single-wire cable	E	
Length 1,5 m and connector		
Sensor with single-wire cable	CE	
Length 1,5 m and coated front		
Sensor Type 6178AE without	G	
connector		
Sensor Typ 6178ACE without	CG	
connector		

Accessories Included

- Spacer sleeve (L = 50 mm)
- Mounting plate
- Connector with cap
- Checking tool
- Identification plate
- O-ring

Optional Accessories

- Dummy sensor
- Extraction tool
- Mounting nut
- Tubular socket wrench
- 4-channel connector for Type 6178AG/6178ACG
- 8-channel connector 1710A... for Type 6178AG/6178ACG

Page 4/4

This information corresponds to the current state of knowledge. Kistler reserves the right to make technical changes. Liability for consequential damage resulting from the use of Kistler products is excluded.

©2007, Kistler Instrumente AG, PO Box, Eulachstr. 22, CH-8408 Winterthur Tel +41 52 224 11 11, Fax +41 52 224 14 14, info@kistler.com, www.kistler.com

6178A_000-514e-02.07