

#### **SPECIFICATIONS**

Best Operating Frequency: 300 kHz, ±4%

Minimum Transmit Sensitivity at Best Transmit Frequency: 95 dB,  $1\mu Pa/V$  at  $1\ m$ 

Minimum Receive Sensitivity at Best Receive Frequency:

Minimum Parallel Resistance: 650 Ω, ±30%

Minimum and Maximum Sensing Range\*: 4 cm to 1 m

Typical Sensing Range: 5 cm to 50 cm Free (1 kHz) Capacitance: 450 pF, ±135 pF Beamwidth (@ -3 dB Full Angle): 10°, ±2°

Maximum Driving Voltage (2% Duty Cycle Tone Burst): 400 V

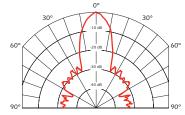
Operating Temperature: -40°C to 90°C

Weight: 4 q

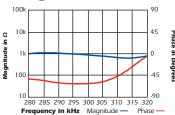
Housing Material: Glass filled polyester Acoustic Window: Glass reinforced epoxy

\*Pulse-Echo Mode. Minimum and maximum ranges are best case scenarios. Actual range may vary, depending on drive circuitry and signal processing.

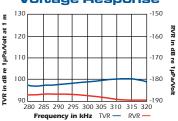
# **Directivity Pattern**



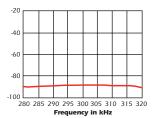
## **Impedance** Magnitude & Phase



# Transmit & Receive Voltage Response



### Figure of Merit (Sum of TVR & RVR)



AIRDUCER® Ultrasonic Transducer

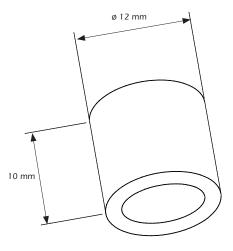
# **Applications**

- Level measurement
- Automation control
- Proximity
- Obstacle avoidance
- Robotics

# **Features**

- Rugged sealed construction
- Cylindrical design allows for installation in various applications
- Short-range measurement capabilities

# **Dimensions**





SUNSTAR自动化 http://www.sensor-ic.com/



©Airmar Technology Corporation

AT300 rF 04/13/09

As Airmar constantly improves its products, all specifications are subject to change without notice. All specifications typical at 22°C. AIRDUCER® is a registered trademark of Airmar Technology Corporation. Other company or product names mentioned in this document may be trademarks or registered trademarks of their respective companies, which are not FAX::07:55:083376182 E-MAIL: szss200163.com